

# BOYS' YOUTH GUIDEBOOK 2023

BOYS' LACROSSE

# CONTENTS

USA Lacrosse Men's Game Rules Committee	3
About USA Lacrosse	_ 4
Safety and Responsibility	6
Major Rule Changes for 2023	7
Points of Emphasis	7

#### **OFFICIAL BOYS' USA LACROSSE RULES**

6U & 8U R	lules	10
10U Rules		14
12U Rules		18
14U Rules		22

#### APPENDICES

Appendix A – Definition of Terms	23
Appendix B – Crosse Specifications	35
Appendix C – Alternate Field Diagrams	37
Appendix D – Introducing Rule Changes	38
Appendix E – Blood Policy	38
Appendix F – Lightning Policy	38
Appendix G – Concussion Awareness	40
Appendix H – Code of Conduct	43
Appenxdix I - USL Anti-Harassment and Discrimination Policy	45
Lacrosse Rules Quick Reference Chart	51

# **USA LACROSSE RULES COMMITTEE**

NAME	POSITION	LOCATION
David Seidman	Yardley, PA	Chair
Walt Munze	Manlius, NY	National Rules Interpreter
Blake Wahrlich	Billings, MT	Member at Large
Dave Glass	Etters, PA	Member at Large
Bobby Malone	Manasquan, NJ	Member at Large
Dan Coronel	Las Vegas, NV	Member at Large
James Weaver	Indianapolis, IN	NFHS Staff

USA Lacrosse has zero-tolerance for unsportsmanlike behavior including any language or actions that are derogatory, discriminatory, or hateful in nature. USA Lacrosse requires officials to penalize unsportsmanlike conduct with game ejection or red card. This behavior can include discrimination based on race, color, religion, ancestry, national origin, gender, sexual orientation, gender identity and expression, or a mental, physical, or sensory disability.

USA Lacrosse encourages organizations, leagues, and tournaments to adopt the new anti-harassment and discrimination policy found in the Appendices of this rulebook or online.

For questions, interpretations or suggestions about the USA Lacrosse rules, please contact:

Questions and Interpretations: boysrules@usalacrosse.com

**Rule Change Suggestions:** usalacrosse.com/rules/submit-arule-change If you have questions about officiating mechanics or are interested in learning more about the USA Lacrosse Officials

2 LOVETON CIRCLE | SPARKS, MD 21152 | 410.235.6882

#### **USALACROSSE.COM**

## MISSION

As the governing body of lacrosse in the United States, USA Lacrosse provides national leadership, structure and resources to fuel the sport's growth and enrich the experience of participants.

#### **OUR VISION**

We envision a future that offers anyone the lifelong

## Who We Are

- » More than 450,000 members nationwide
- » More than 80 full-time staff members
- » More than 300 volunteers serving on national boards and committees
- More than 7,000 donors to the USA Lacrosse Foundation

With a primary focus on the youth level, USA Lacrosse, a 501(c)3 nonprofit organization, is committed to providing a leadership role in virtually every aspect of the game.

## **Our Impact**

- MAKE THE SPORT SAFER Since 1998, we have invested more than
- **\$1,000,000 IN FUNDING FOR LACROSSE**-specific research to make the game safer.
- **TRAIN AND CERTIFY COACHES** More than 15,000 coaches annually participate in USA Lacrosse online training or inperson instructional clinics.
- **TRAIN AND CERTIFY OFFICIALS** USA Lacrosse has more than 700 certified officials' trainers and 350 certified officials' observers to help improve the quality of officiating.
- **CREATE OPPORTUNITIES TO PLAY** USA Lacrosse awards more than \$1 million annually in resources through the First Stick Program<sup>®</sup>.
- ELEVATE THE SPORT'S VISIBILITY Our 30-time world champion U.S. National Teams set the standard for excellence in the sport.
- PIONEER NATIONAL STANDARDS USA Lacrosse youth rules and the Lacrosse Athlete Development Model are designed to create the best experience for all participants.
- EDUCATE THE LACROSSE COMMUNITY The USA Lacrosse National Convention has grown to bring more than 7,000 coaches, officials, administrators, and fans together each year.

# **SAFETY AND RESPONSIBILITY**

The USA Lacrosse Men's Game Rules Subcommittee is responsible for reviewing and maintaining the rules of men's lacrosse for youth (14 and under) play. USA Lacrosse offers the public the opportunity to suggest rule changes to the USA Lacrosse Rules Committee through written submission by June 1 each year. Each June, the Rules Committee meets to review and discuss rule suggestions and any relevant injury surveillance data before making their recommendations. The Boys' Rules are then voted on by the USA Lacrosse Board of Directors and are issued under the authority of USA Lacrosse as the official rules for youth boys' lacrosse.

Participants in boy's lacrosse are expected to play, coach, officiate and spectate according to the spirit and intent of the boys' game and in compliance with the USA Lacrosse Boys' Lacrosse Rules. Emphasis is placed on safety and good sportsmanship.

- Players are responsible for their behavior and that their equipment and uniform conform to all required and allowable standards, as defined by USA Lacrosse rules.
- Coaches are responsible for teaching their players to play by the rulesof the game with sportsmanship and safety of the highest standard.
- » Officials are responsible for maintaining fair and safe play by consistently enforcing the rules.
- » Spectators are responsible for their role in a positive and safe play environment by demonstrating sportsmanlike conduct at all times.

# **2023 MAJOR RULE CHANGES**

All major rule revisions are listed below but both rule revisions and clarifications appear with a screen background through this rulebook.

#### FOR ALL LEVELS

- » Adds the requirement to have continuous side and end lines to field markings.
- » Changes the sub box area to 5 yards from 10 yards on either side of the center line..
- » Adds language that the crosse shall have no holes or gaps larger than 1.68 inches in diameter.
- » Adds language that the crosse shall not have protrusion or sharp edges.
- »/ Metal spikes are not permitted on cleats.
- » Clarifies the exceptions to face-off procedures arising from fouls or player advantage
- » Adds language that a goalkeeper when outside the crease, is treated like a field player.
- Stablishes that during a running time, if there is time remaining on a penalty after a goal is scored, the earliest the penalty can be released is after the ensuing face-off has been completed.

#### YOUTH ONLY

Eliminates releasable penalty administration. All fouls must be served for their full penalty time.

# 2023 POINTS OF EMPHASIS crosse specifications

Starting in January of 2023 at the 10U level and below, a boys' field crosse specification or boys' field crosse specification is legal for play. However, regardless of which stick is used, players must still adhere to the pocket construction and depth testing requirements for boys' lacrosse.

This change allows developing areas more flexibility with their lacrosse purchases and programming for the youngest levels of play. Once a player enters 12U or above, they must have a crosse that confirms the rules of boys' lacrosse.

As a reminder, the illegal crosse rules are only enforceable for players 12U and older. At 10U and below, any illegal crosse should be removed from the game until it is corrected and no time serving penalty should be given to a player.

#### **PROTECTIVE EQUIPMENT**

Protective Cups - As a reminder, protective cups or pelvic protectors are required equipment. It is a player's responsibility to wear the right equipment. Officials will not verify if players are wearing a protective cup or pelvic protector during an equipment check.

Effective January 1, 2023, all field players shall wear shoulder pads designed for lacrosse that meets the NOCSAE ND200 standard and are certified by SEI.

#### **HIGH SCHOOL VS. YOUTH RULES**

The high school and youth rules are nearly the same, some modifications are made for safety and to benefit the development of youth athletes. The following points are some key differences that officials should know between high school and youth lacrosse.

- » No "Take Out" Body Checks
- » Targeting Fouls
- » Fouling Out
- » The 3-Yard Rule
- » One-handed Stick Checks are a Penalty
- » Slow Whistles Situations

#### PERSONAL AND EJECTION FOULS

#### **PERSONAL FOULS**

These fouls are those of a serious nature. They include either safety or sportsmanship violations.

**PENALTY:** The penalty for a personal foul shall be a 1,2, or 3 minute penalty depending on the official's discretion and severity of the foul.

- **CROSS-CHECK\*** »
- ILLEGAL BODY CHECK AND CHECKS INVOLVING THE HEAD/ » NECK\*
- TARGETING\* >>
- **ILLEGAL CROSSE\*** »
- **USE OF ILLEGAL EQUIPMENT\*** >>
- SLASHING\* »
- TRIPPING\* >>
- **UNNECESSARY ROUGHNESS\*** »
- » **UNSPORTSMANLIKE CONDUCT\***
- FOULING OUT \* »
- » EJECTION\*
- » MISCONDUCT\*

\*The definition for each foul is listed in Appendix A.

#### RULE 6:

#### **TECHNICAL FOULS**

These fouls are those of a less serious nature and involve players being illegally disadvantaged or gaining an unfair advantage over another player.

#### PENALTY:

Loss of Possession - If there is a loose ball or if the team in possession commits the foul, the offended team will get possession of the ball.

Time Serving Penalty - If a team had possession of the ball the offending player shall sit in the penalty area for 30 seconds or until a goal is scored by their opponent.

- CREASE VIOLATIONS/GOALKEEPER INTERFERENCE\* »
- HOLDING\* »
- **ILLEGAL OFFENSIVE SCREENING\*** >>
- **ILLEGAL PROCEDURE\*** »
- CONDUCT FOUL\* »
- » INTERFERENCE\*
- 6.9 PUSHING\* >>
- WARDING OFF\* >>
- WITHHOLDING BALL FROM PLAY\* »
- **MISCONDUCT\*** »

\*The definition for each foul is listed in Appendix A.

Below are listed the main modifications from the 2023 NFHS rule book for this level of play. For further clarifications, please contact boysrules@usalacrosse.com

WIT

## **CROSS FIELD PLAY : 6U & 8U** game summary, equipment and rules modifications

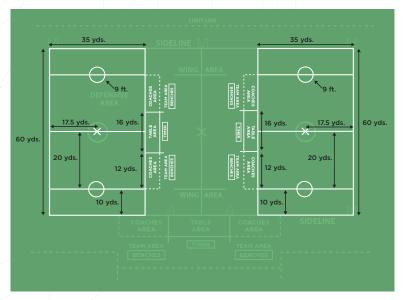
#### 4V4 (CROSS FIELD)

- » No faceoff
- » No offside penalties, players can roam the entire field
- » Coaches can be on the field to assist and officiate
- » There must be one attempt pass before a player can shoot on goal
- » After goals, the defense is given the ball at goal line extended
- » Some body contact is allowed but body checking is illegal
- » Limited stick checking, with only lift checks, poke checks and stick checks below an opponent's shoulders
- » No man down penalties, but players who commit fouls will leave the field
- All players must be 5 yards away from the ball carrier before restarting play



#### THE PLAYING AREA AND GOALS

THE FIELD DIAGRAM



#### LENGTH AND WIDTH

The maximum playing field shall be rectangular, 60 -70 yards max in length and 35 - 45 yards in width. An 8-meter arc and restraining line are not required for this level of play. Note: Flat disc cones may be used to designate the playing area if field lining is an issue.

#### **GOAL CIRCLE**

The goal circle marked with flat disc cones. A goal line marking is not required. A pop-up goal circle is also permissible.

#### GOALS

A 3'x3' with securely affixed netting is recommended but a HS goal is allowed.

#### THE BALL

It is recommended that a soft lacrosse ball or other soft athletic ball of similar or larger diameter be used (e.g., tennis ball). If a standard lacrosse ball is used it must meet the NOCSAE ND049 standard.

#### THE LACROSSE STICK

Smaller sized lacrosse sticks can be used at this level of play. There are no requirements or limitations on pocket depth. A boy's field crosse specification (see Appendix V of the boy's rulebook) or a boy's field crosse specification (see Appendix C of the boy's rulebook) are legal for play. Whichever stick specification is used must still adhere to the pocket construction and depth testing requirements.

#### NUMBER OF PLAYERS

#### 4v4 Format

- » 4 players 1 Goalkeeper and 3 Field Players
- » No Long Poles

Note: If no goalkeepers are available or used then both teams should play with 4 field players and no goalkeepers.

#### OFFICIALS

Officials are not required for this level of play. However, if used, then only one certified official is necessary per field of play.

#### TIME FACTORS

A competition will consist of two 12-minute running time halves, with a 4-minute halftime period. No overtime play.

#### **START OF GAME**

The winner of the coin toss will start the competition with possession

of the ball at the center spot. The loser of the coin toss will have the first Alternating Possession.

All other players shall be on their defensive side of the center spot, with all players at least five yards from the player with the ball. Before a team can shoot the ball off of the initial possession, there must be one attempted pass.

#### **RESTARTING PLAY AFTER A GOAL**

Post-Goal: The goalkeeper or official will remove the ball from the goal, and it will be given to the team that was scored upon along the goal line extended. No restart shall take place with any player within 5 yards of the ball carrier. The whistle will be blown by the official, and play will resume. Before a team can shoot the ball off of the initial possession, there must be one attempted pass.

#### **NO RESTRAINING LINE OR OFFSIDE FOULS**

#### LEGAL CHECKING WITH CROSSE

In all cases, stick checks must be made with two hands on the crosse and to the crosse of an opponent or his gloved hand on his crosse. An opponent must be in possession of the ball or within 3 yards of a loose ball.

- » Lift the bottom hand or the head of the stick, whichever is below the chest area.
- » Poke the bottom hand or the head of the stick, whichever is below the chest area.
- » Downward check initiated from below both players' shoulders.

#### TIMEOUTS

There are no team timeouts permitted at 8U.

#### **SCRUM SITUATIONS**

In the event that a loose ball cannot be quickly picked up due to 3 or more players in a "scrum" or becomes trapped by multiple sticks, the official shall stop play and possession shall alternate.

Note: Officials should give approximately 4 seconds for players to pick up a contested loose ball.

Below are listed the main modifications from the 2023 NFHS rule book for this level of play. For further clarifications, please contact boysrules@usalacrosse.com

# **10U BOYS' LACROSSE** CHANGES FROM BU TO 10U

- » Players on the field increase from 4 v 4 to 6 v 6 or 7 v 7
- » Players will faceoff to start quarters or after goals

#### **10U BOYS' RULES OVERVIEW**

- » Faceoffs to start quarters and after goals
- » Offside penalties only applicable while using 7 v 7 format.
- » If officials are used, coaches must stay off the field
- » There must be one attempt pass before a player can shoot on goal
- » Some body contact allowed, but body checking is illegal
- Limited stick checking, with only lift checks, poke checks and stick checks below an opponent's shoulders
- » No man down penalties, but players who commit fouls will leave the field
- All players must be 5 yards away from the ball carrier before restarting play



## GAME PERSONNEL

NUMBER OF PLAYERS

#### 6 V 6 FORMAT

- » 6 Players 1 Goalkeeper and 5 Field Players
- » Max 2 Long Poles on the field (47" 54")
- Before the start of the game, the head coach shall nominate a starting attack player to be the In-Home and a starting defender to be the Nominated Defender, who may serve penalties for the goalkeeper.

Note: If no goalkeepers are available or used, then both teams should play with 5 field players and no goalkeepers.

#### 7 V 7 FORMAT

- » 7 Players 1 Goalkeeper and 6 Field Players
- » Max 3 Long Poles on the field (47" 54")
- » Before the start of the game, the head coach shall nominate a starting attack player to be the In-Home and a starting defender to be the Nominated Defender, who may serve penalties for the goalkeeper.

#### OFFICIALS

Officials are not required for this level of play. However, if used, then only one certified official is necessary per field of play.

#### LENGTH OF THE GAME

A competition will consist of four 10-minute running time quarters with a 2-minute break between each quarter and 5-minute halftime.

#### SCORE DIFFERENTIAL

After the first half, once the goal differential reaches 12 goals or more, starting on with the whistle resuming play, the game shall have a running game clock. The clock will stop only during an official's timeout, team timeout, or injury timeout. In the running clock situation, all time- serving penalties that occur will be running time and will stop for the same reasons as a stoppage of the game clock. If the goal differential reverts to less than 12 goals, the running clock shall continue until the end of the game.

After the first half, once the goal differential reaches 12 goals or more, the team's head coach that is trailing in the game shall have the option to start with possession of the ball at midfield or faceoff. If the score reverts to 6 goals or less, normal faceof f rules will apply.

#### **OVERTIME**

No overtime play at 10U.

#### **POSITIONING OF PLAYERS BEFORE A FACEOFF**

A team shall place one faceoff player at the center of the field and confine at least 2 players behind each goal line extended. All field players are released when the whistle is blown. All goalkeepers are confined to their crease until possession is gained during a faceoff. All players MUST play the ball before possession is gained. Once possession is gained, all normal body contact rules apply. Once a team gains possession after a faceoff, there must be one attempted pass.

# BOYS' YOUTH RULES | USALACROSSE.COM

#### OFFSIDE

#### **6 V 6 FORMAT**

Offside not applicable

#### 7 V 7 FORMAT

A team is considered offside when a team has (including players in the penalty area) more than 4 players in its offensive half of the field or more than 5 players in its defensive half of the field.

#### LEGAL CHECKING WITH CROSSE

In all cases, stick checks must be made with two hands on the crosse and to the crosse of an opponent or his gloved hand on his crosse. An opponent must be in possession of the ball or within 3 yards of a loose ball. Only checks with the crosse listed below are legal:

- » Lift the bottom hand, shaft, or the head of the stick, whichever is below the chest area.
- » Poke the bottom hand, shaft, or the head of the stick, whichever is below the chest area.
- » Downward check initiated from below both players' shoulders.

#### TIMEOUTS

No team timeouts permitted at 10U.

#### **SCRUM SITUATION**

In the event that a loose ball cannot be quickly picked up due to 3 or more players in a "scrum" or becomes trapped by multiple sticks, the official shall stop play and award the ball via Alternating Possession Rules. Below are listed the main modifications from the 2023 NFHS rule book for this level of play. For further clarifications, please contact boysrules@usalacrosse.com

# 12U BOYS' LACROSSE CHANGES FROM 10 TO 12U

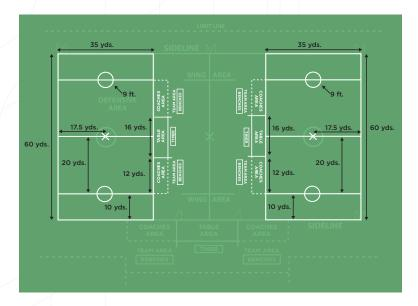
- » Players on the field increase to 7 v 7 or 10 v 10
- » Players playing 10 v 10 are on a regulation size field.
- » Time serving penalties with man up and man down
- » Pass rule is not required
- » Offside is a technical foul at 7 v 7 or 10 v 10
- Faster restarts and play can start with a defender within 5 yards of the ball carrier

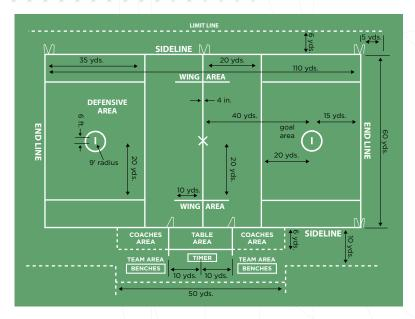
#### **12U BOYS' RULES OVERVIEW**

- » Faceoffs to start quarters and after goals
- » At least 2 officials required and coaches must stay off the field
- » Some body contact allowed, but body checking is illegal
- » Limited stick checking, with only lift checks, poke checks and stick checks below an opponent's shoulders
- » Quick Restarts



#### THE FIELD MEASUREMENTS





#### MODIFICATIONS NUMBER OF PLAYERS

#### 7 V 7 FORMAT

- » 7 Players 1 Goalkeeper, 2 Defense, 2 Midfielders, and 2 Attack
- » Max 3 Long Poles on the field (52" 72")
- A team shall begin the game with at least 7 players and must keep a legally-equipped goalkeeper on the field at all times, or it forfeits the game.
- Before the start of the game, the head coach shall nominate a starting attack player to be the In-Home and a starting defender to be the Nominated Defender, who may serve penalties for the goalkeeper.

#### **SCORE DIFFERENTIAL**

After the first half, once the goal differential reaches 12 goals or more, starting on with the whistle resuming play, the game shall have a running game clock. The clock will stop only during an official's timeout, team timeout, or injury timeout. In the running clock situation, all time- serving

20

penalties that occur will be running time and will stop for the same reasons as a stoppage of the game clock. If the goal differential reverts to less than 12 goals, the running clock shall continue until the end of the game.

After the first half, once the goal differential reaches 12 goals or more, the team's head coach that is trailing in the game shall have the option to start with possession of the ball at midfield or faceoff. If the score reverts to 6 goals or less, normal faceoff rules will apply

#### OFFSIDE

#### 7 V 7 FORMAT

A team is considered offside when a team has (including players in the penalty area) more than 4 players in its offensive half of the field or more than 5 players in its defensive half of the field.

Below are listed the main modifications from the 2023 NFHS rule book for this level of play. For further clarifications, please contact boysrules@usalacrosse.com

# 14U BOYS' LACROSSE CHANGES FROM 12 TO 14U

- » Full stick checking legal
- » One-handed stick checks are illegal
- » Body checking legal
- » No "Take Out" body checks
- » Targeting fouls are 3-minute NR fouls with automatic ejection
- » Players foul out with 3 personal fouls or 5 minutes of personal fouls
- » Player contact is legal within 3 yards of a loose ball

# APPENDIX A **DEFINITION OF TERMS**

**AIRBORNE PLAYER:** A player in midair, when playing a ball, is considered to be where he last was in contact with the field.

**ASSIST:** One player passes the ball to a teammate, and it leads directly to a goal without the scorer having to dodge a defender.

BODY CHECK: Overt or obvious body contact made to an opponent.

**CREASE VIOLATIONS/GOALKEEPER INTERFERENCE:** When the defensive team has possession of the ball, penalties of the rules involving the crease are as follows (rather than under the general rules for technical fouls):

a. If there is no flag down, any crease violation or interference with the goalkeeper of a technical nature while the ball is in possession of the defensive team outside of the crease shall result in a slow-whistle, flag-down situation

b. If there is no flag down, any crease violation or interference with the goalkeeper while he and the ball are in the crease, whether or not he has possession of the ball, shall be a play-on. If the goalkeeper has possession and fails to run the ball out of the crease or successfully complete an outlet pass, the ball is awarded to his team in its offensive side of the field at the center. If the ball is loose in the crease and the goalkeeper gains possession, the play-on is over

c. If there is a flag down on a team that commits a crease violation or goalkeeper interference, it shall be an immediate whistle for the second foul whether there is possession or not and regardless of ball location. Both the initial foul and the crease violation or goalkeeper interference shall be time serving.

CENTERLINE/MIDLINE: The line across the center of the field of play.

#### CHECKS INVOLVING THE HEAD/NECK:

 A player shall not initiate contact with an opponent's head or neck with a cross-check or any part of his body (head, elbow, shoulder, etc.). Any follow-through from these actions that contacts the head or neck shall also be considered a violation of this rule.

- 2. A player shall not initiate an excessive, violent, or uncontrolled slash to the head/neck.
- A player, including an offensive player in possession of the ball, shall not block an opponent with the head or initiate contact with the head (known as spearing).

**CLEAR:** Transitioning the ball from the defensive half to the goal area.

#### CONDUCT FOUL:

- » A coach shall not enter the field of play without the permission of an official, except to attend to an injured player, to warm up a goalkeeper, or during halftime.
- » During play, the coaches' area is restricted to coaches. All other personnel shall stay outside the coaches' area.
- » A player, coach, athletic trainer, or other people officially connected with a team shall not:
  - » Use artificial audio enhancement aids (e.g., electronic devices, megaphones) in communicating with players on the field.
  - » Object, argue or gesturing reguarding a decision by an official.
  - » Commit any act considered misconduct by an official.

**CREASE:** The circle around the goal with a radius of 9 feet into which only defensive players and their goalkeeper may enter.

**CROSS-CHECK:** Checking an opponent with that part of the handle of the crosse that is between the player's hands, either by thrusting away from the body or by holding it extended from the body and running forcibly into an opponent.

**DEFENSIVE AREA:** An area at both ends of a lacrosse field the is below the restraining lines and above the end line.

DODGE: A move by the ball carrier to advance past a defender.

**EJECTION:** A player, coach, or anyone officially connected with the team shall be ejected for:

a. Deliberately striking or attempting to hit anyone or leaving the bench area during an altercation

- b. Second unsportsmanlike foul.
- c. Any action deemed by the officials to be flagrant misconduct.

**EXTRA MAN OPPORTUNITY (EMO):** Results from an opponent's timeserving penalty. Also known as "man-up."

**FACEOFF:** This technique is used to put the ball in play at the start of the game, each quarter, half, or after a goal is scored.

**FOULING OUT:** Any player who accumulates three personal fouls or 5 minutes in personal foul penalty time fouls out of the game. A substitute for that player may enter the contest when the disqualified player would have been permitted to re-enter had he not fouled out.

**GOAL LINE EXTENDED (GLE):** An imaginary line that extends beyond the goal line and continues to the sidelines.

**HOLDING (Illegal):** A player shall not impede the movement of an opponent or his crosse under the following conditions:

- a. Use the portion of the handle that is between his hands to hold an opponent when his hands are more than shoulder-width apart
- b. Step on the crosse of an opponent.
- c. Hold an opponent with his crosse.
- **d.** Hold or pin an opponent's crosse against the body of the opponent with his crosse.
- e. Hold an opponent with his free hand that is off the crosse.
- f. Hold the crosse of the opponent using any part of his body.
- g. Use his crosse to hold or pin an opponent's crosse to the ground.

HOLDING (Legal): Holding is legal under the following conditions:

- » An opponent with possession of the ball or within 3 yards of a loose ball may be held from the front or side.
- » An opponent in possession of the ball may be played with a hold check from the rear if the hold exerts no more than equal pressure.

For (a) and (b), a hold check shall be done with either closed hand, shoulder or forearm; and both hands shall be on the crosse.

- » A player may hold the crosse of an opponent with his crosse when that opponent has possession of the ball
- » A player within 3 yards of a loose ball may hold the crosse of his opponent with his own crosse.
- >> Use the portion of the handle that is between his hands, which are no more than shoulder-width apart, to hold an opponent on the torso with no more than equal pressure and no thrusting motion.

#### ILLEGAL BODY CHECK:

- 1. Body checking of an opponent not in possession of the ball or within three yards of a loose ball
- 2. Body checking of an opponent from the rear, at or below the waist, or above the shoulders
- **3.** Body checking of an opponent who has any part of his body other than his feet on the ground.
- Body checking that targets a player in a vulnerable position, this includes but is not limited to:
  - » (A) Body checking a player from his "blind side";
  - » (B) Body checking a player who has his head down in an attempt to play a loose ball; and
  - » (C) Body checking a player whose head is turned away to receive a pass, even if that player turns toward the contact immediately before the body check.

(Note: If a player who is about to be body-checked turns his back, jumps or moves in such a manner to make what started out to be a legal check appear illegal, no foul is committed by the player applying the bodycheck)

**ILLEGAL CROSSE:** A player may not use a crosse that does not conform to the required specifications detailed in Appendix V. All stick infractions, regardless of the reason for illegality, may be corrected, and the crosse can be used later in the game.

#### Penalty: A crosse found illegal will carry a 2-minute foul.

Exception: Sticks with illegal hanging string length or missing end caps are correctable without penalty. If used in the game after being warned, it shall be considered an illegal crosse. Note: The Illegal crosse rule is enforceable only at the 14U and 12U levels. At 10U and below, the crosse shall be removed from the game until corrected without penalty.

**ILLEGAL OFFENSIVE SCREENING:** No offensive player shall move into and make contact with a defensive player with the purpose of blocking a defensive player from the man he is playing, nor shall the offensive player hold his crosse rigid or extend his crosse rigid to impede the normal movements of the defensive man. If contact is made between offensive and defensive players as a result of the offensive player's setting a screen, the offensive player shall be stationary before the contact occurs, with his feet no wider than shoulder-width apart.

**ILLEGAL PROCEDURE:** Any action on the part of players or substitutes that do not conform with the rules of lacrosse. These fouls are technical fouls, and the following are examples of illegal procedure:.

The following are examples of illegal procedure:

- » Touching the ball A player shall not touch the ball with his hands while it is in play. Inadvertent touching of the ball when the hand is grasping the stick is not a violation of this rule.
- » Illegal actions with crosse A player shall not:
  - » Throw his crosse other than at a ball, other players, or game personnel, which are all unsportsmanlike conduct fouls.
  - » Take part in the play of the game in any manner without his crosse when:
    - » (a) If a player loses his crosse in any legitimate way, so that repossession of the crosse would cause him to violate a rule, officials will use a slow whistle.
    - » (b) If an offensive player's crosse is in the crease and interferes with the goalkeeper's play of an attempted shot at the goal, play shall suspend immediately.
  - » Intentionally kick an opponent's crosse.
  - » Exchange his crosse with that of a teammate during live play while the ball is in either crosse.
- » Avoidable lateness of team
- Entering the game from the penalty area before authorized to do so by the timekeeper under one of the following scenarios:

- The opponent of the player entering the game has possession of the ball. In this case, the player shall be returned to the penalty area to serve his unexpired time, plus an additional 30 seconds.
- The opponent of the player entering the game has possession of the ball and scores a goal. In this case, the unexpired penalty releases, and the player will not serve any additional penalties for the violation.
- The ball is loose, or the team of the player the released early has possession of the ball. In both of these cases, the officials will award the ball to the opposing team, and the player guilty of entering the game too early serves his unexpired penalty time.
- Delaying the Game The delay of the start or restart of the game, the penalty shall apply to the in-home. Delaying the game shall be the consuming more than 20 seconds.
- Participation in the play of the game by a player out of bounds. Any player not in their specified restraining area at the time the whistle is blown to start play at the time of a faceoff.
- » Failure to remain 5 yards from a player awarded the ball for a restart.
- Any violation of the rules for substituting players. Any violation of the rules relating to the goal-crease area.
- » Any violation of the rules for time-outs.
- » Having more than the maximum allowable number of players in the game at any time, including a player or players in the penalty area.
- » Violation of the rules on positioning for a faceoff.
- If a head coach makes two or more requests for an equipment inspection in which no violations occurs. In this case, that team must take a time-out. If no time-outs remain for that half or overtime period, it will be a technical foul.
- » Having more than the maximum allowable number of long crosses in the game.
- Failure of the player that lost possession of the ball to place the ball directly on the field or hand it to the nearest official during a change of possession
- Failure to advance the ball beyond the center line into the goal area within 10 seconds as required, or upon gaining possession of the ball inside the defensive half of the field, to advance the ball beyond the center line within 20 seconds.

- » Failure to provide a scorebook, timing device, table, and working horn.
- » Failure to have a center line that runs the entire width of the field.
- » Failure to have a properly equipped designated goalkeeper on the field of play.
- When no player from the team awarded possession picks up the ball and moves to the position of the restart within five seconds after the officials are ready to restart play.
- » Taking a "dive" or "flopping" to deceive the official and draw a penalty.
- » Failure to wear a mouthpiece (unless it comes out during play).

**INTERFERENCE:** A player shall not interfere in any manner with the free movement of an opponent, except when that opponent has possession of the ball, or both players are within 3 yards of a loose ball.

**LOOSE BALL:** When a team or player does not have possession of the ball. A ball in the air or on a pass or a shot is a loose ball at all times, including after the horn sounds to end a period.

**MAN DOWN:** A team that has fewer players on the field due to one or more penalties.

**MISCONDUCT:** At the discretion of officials, a five-minute misconduct penalty may be appended to a technical or personal foul on a player. A substitute is permitted for the player serving a misconduct penalty when that player's penalty time other than the misconduct penalty is released. A player serving a misconduct penalty shall remain in the table area for the full duration of the misconduct penalty time, regardless of the number of goals scored.

- a. Misconduct penalty time begins when the player's penalty time other than the misconduct penalty is released.
- **b.** Misconduct penalty time does not count toward the five minutes of personal foul time for the purposes of fouling out.
- c. Misconduct penalties do not count as unsportsmanlike conduct penalties for the purposes of ejection.
- d. As is the case with all time-serving penalties, any misconduct penalty remaining at the end of a period shall carry over into subsequent periods

#### OFFSIDE:

(1) For 10v10 play, a team is offside when a team, including players in the penalty area, has more than six players in its offensive half of the field or more than seven players in its defensive half of the field.

(2) For 7v7 play, a team is offside when a team, including players in the penalty area, has more than four players in its offensive half of the field or more than five players in its defensive half of the field.

**ON-THE-FLY SUBSTITUTION:** A substitution made during live action.

**PICK/SCREEN:** An offensive maneuver in which a stationary and motionless player attempts to block the path of a defender guarding another player.

POCKET: The strung part of the head of the stick which holds the ball.

**POSSESSION:** A team or player has possession of the ball when they can perform any of the normal functions of controlling the ball (carry, cradle, pass, or shoot).

**PUSHING(Illegal):** A player shall not thrust or shove an opponent from the rear.

**PUSHING(Legal):** A push is exerting pressure after contact is made and is not a violent blow. Pushing is permitted from the front or side when an opponent has possession of the ball or is within 3 yards of a loose ball. In this case, pushing is made with either closed hand, shoulder, or forearm, and both hands shall be on the crosse.

**RESTART:** Whenever a player has been awarded the ball for any reason, all players must be at least 5 yards away from him before play resumes.

**RIDE:** The defending team will try to prevent their opponent from clearing the ball, thereby creating a turnover.

**SCRIMMAGE AREA**: At least two opposing players within 5 yards of either a loose ball or a ball in possession.

**SHAFT:** The stick's handle. The shaft, may be made of aluminum, wood, or composite material and is connected to the stick head.

**SHOT:** A ball propelled toward the goal cage by any player with the intent of scoring a goal. A shot by an attacker is only valid when the release point of the ball is parallel to or above goal line extended. Additionally, the ball can be either thrown from a crosse, kicked, or otherwise physically directed (but not with the hand). A shot or deflected shot will remain a shot until the ball comes to rest on the field of play, a player gains possession, and the ball goes out of bounds or a player causes the ball to go out of bounds.

#### SLASHING:

- » Swinging a crosse at an opponent's crosse or body with deliberate viciousness or reckless abandon, regardless of whether contact occurs.
- Striking an opponent in an attempt to dislodge the ball from his crosse, unless the player in possession, in an attempt to protect his crosse, uses some part of his body other than his head or neck to ward off the thrust of the defensive player's crosse and, as a result, the defensive player's crosse strikes some part of the attacking player's body other than his head or neck.

NOTE: Contact of any degree made to an opponent head while actively making a stick check is a slashing penalty.

- Striking an opponent in any part of the body with the crosse (including its end cap), except when done by a player in the act of passing, shooting, or attempting to scoop the ball. In all situations, the player's gloved hand shall be considered part of the crosse, except when in contact with the ground.
- One-handed checks shall be considered a slash, whether or not it makes contact with the opposing player. If the defensive player's hand comes off his stick in his legitimate follow-through motion after, or during his recovery from, a controlled poke check, this need not be considered a slash solely because his hand came off the stick.

#### STALLING:

(1) It shall be the responsibility of the team in possession to attack the goal. A team in possession of the ball and its offensive half of the field may be warned to "get it in/keep it in" if, in the judgment of the officials, they are not attacking the goal. After officials give a team the stalling warning, a stalling foul will occur if the ball leaves the goal area in any manner other than a shot on goal or last touched by the defensive team. The stalling warning remains in effect until:

- » (A) The team in possession scores a goal.
- » (B) A shot hits the goal pipes, the goalkeeper, or his equipment.
- » (C) The defensive team gains possession of the ball
- » (D) The period ends resulting in a faceoff.

STICK CHECK: Using stick-to-stick contact to try to dislodge the ball.

**TAKE-OUT CHECK**: An excessive body check in which the player lowers his head or shoulder with the force and intent to put the other player on the ground.

**TARGETING:** Intentionally taking aim at the head/neck of an opponent for the purpose of making violent contact. This could include a check with the crown of the helmet (spearing) that targets the head or neck of an opponent. Additionally, a player shall not intentionally take aim at a player in a defenseless position.

#### PENALTY: Three minute penalty and ejection from the game.

**TRIPPING:** Tripping is obstructing an opponent at or below the waist with the crosse, hands, arms, feet, or legs, by any positive primary action if the obstructing player is on his feet. When a player legally checks the crosse of an opponent, and it causes the opponent to trip over his crosse, no foul has been committed. Similarly, if an opponent falls over a player's crosse when that player is attempting to scoop a loose ball, no foul has been committed.

#### UNNECESSARY ROUGHNESS:

- 1. An excessively violent infraction of the rules against holding and pushing.
- 2. Deliberate and excessively violent contact made by a defensive player against an offensive player who has established a screening position.
- **3.** Any avoidable act on the part of a player that is deliberate and excessively violent, whether it be with the body or crosse. This may include a legal body check.
- **4.** A check with the gloved hand or hands delivered using a punching blow.
- 5. A take-out check.

PENALTY: Penalty for unnecessary roughness fouls are a One, Two, or Three-minute foul, at the official's discretion. An excessively violent violation of this rule may result in an ejection.

#### UNSPORTSMANLIKE CONDUCT:

- » Repeatedly commit the same technical foul.
- » As a player, deliberately fail to return immediately to the field after leaving the field of play while legally in the game.
- » As a substitute, intentionally fail to comply with the rules for entering the field of play.
- » A second violation for a team that has a defensive player, other than a properly equipped goalkeeper, that enters his crease with the perceived intent on blocking a shot or acting as a goalkeeper.
- » A coach who is on the field and obstructs play.

**UNSPORTSMANLIKE CONDUCT:** No player, substitute, nonplaying member of a squad, coach or spectator shall:

- » Arguing with an official regarding a call they made or attempting to influence the decision of an official.
- » Use threatening, profane, or obscene language or gestures at any time during the game.
- » Bait or call undue attention to oneself, or any other act considered unsportsmanlike by the officials.
- » Deliberately use his hand or fingers to play the ball or grab an opponent's crosse with the open hand or fingers on a faceoff.
- » Throwing a crosse at the ball, at a player, or other game personnel.

**USE OF ILLEGAL EQUIPMENT:** A player may not use equipment that does not conform to specifications or altered in a way that compromises their protective features. The use of illegal equipment or failure to properly wear mandatory equipment is a foul.

**WARDING OFF:** A player with possession of the ball may not use their free hand or arm to hold, push, or control the direction of an opponent's crosse or the body of an opponent applying a check. They can protect their crosse with a stationary hand, arm, or another part of his body when their opponent makes a play to check his crosse. A player in

possession of the ball with both hands on his crosse shall not use his hand or arm to push the body of the player applying the check.

WITHHOLDING BALL FROM PLAY: Players shall not lie on the ball, trap it with their crosse longer than is necessary to control the ball and pick it up in one continuous motion, or withhold the ball from play in any other manner.

#### **GOALKEEPER TERMINOLOGY**

**CHECK:** Telling defenders that a pass is being made to an area for a potential shot, the defender must be ready to clamp down on, or "check," the offensive player's stick.

**DRIVE/PUSH:** Telling defenders, the offensive player is coming too close to the goal, and he needs to push him away from the goal.

**MATCH-UP/NUMBER-UP:** Telling each defender to find his man and call out his number.

**SHOT/FIRE:** Telling the defense that one of them needs to leave their position immediately and slide to assist the "hot" defender and thus double-team the attacker.

**SLIDE:** Telling the defense that one of them need to leave their position immediately and slide to assist the "hot" defender and thus double-team the attacker

**BREAK/CLEAR:** Telling the defense, a save was made, and the goalkeeper is looking for players to move up the field so he can pass the ball to from the crease.

# APPENDIX B CROSSE SPECIFICATIONS LACROSSE HEAD SPECIFICATIONS

## A HEAD DIMENSIONS

The crosse shall not have

protrusions or sharp edges. All measurements must be taken on the front face of the crosse. It shall be a minimum of 6 inches between the insides of the sidewalls at the widest point and a minimum of 10 inches from the outside edge of the crosse head to the beginning of the throat.

Note: Both Old NFHS and current NFHS/NCAA stick specifications are legal for youth lacrosse.

### **B** SHOOTING STRINGS

Any laces or strings must be within 4 inches of the top of the crosse head (this does not apply to goalkeepers).

#### **G** STRINGS OUTSIDE OF CROSSE

Any strings or leathers hanging off the crosse must measure 2 inches or less.

D

#### POCKET CONSTRUCTION AND POCKET DEPTH TESTING

The pocket of the crosse must be completely attached to the head and the side walls, leaving no gaps larger than 1.68 inches in diameter (i.e., an American golf ball) enough for a ball to pass through it or become wedged. The pocket shall be deemed to have sagged too deeply if the top surface of a lacrosse ball, when the ball is placed in the crosse, is below the bottom edge of the sidewall (this does not apply to goalkeepers).

E CROSSE LENGTH

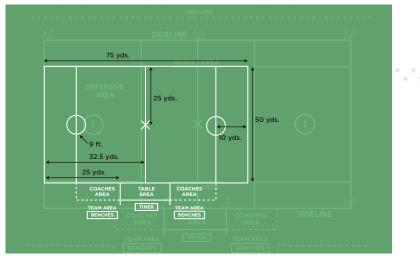


AGE	MINIMUM – MAXIMUM LENGTH		
GROUP	SHORT POLE	LONG POLE	GOALKEEPER
6U	Should be no more than the distance from ground to player waist. No minimum.		
8U	37" - 42"	N/A	37" - 54"
10U	37" - 42"	47" - 54"	37" - 54"
12U	40" - 42"	52" - 72"	40" - 72"
14U	40" - 42"	52" - 72"	40" - 72"

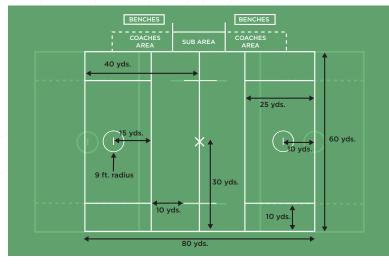
#### **F** GOALKEEPER CROSSE HEAD DIMENSIONS

All measurements must be taken on the front face of the crosse. There shall be one goalkeeper's crosse 10 to 12 inches, inside width at its widest point. The goalkeeper's crosse shall have a maximum length of 16.5 inches measured from the outside edge of the lacrosse head to the

## APPENDIX C ALTERNATE FIELD DIAGRAMS 10U SHORTENED FIELD



### **12U SHORTENED FIELD**



## APPENDIX D INTRODUCING RULE CHANGES

Suggestions for changes must be requested by May 1 for consideration at the summer Rules Committee meeting. Suggestions must be made in writing using the Rule Change Request Form, available from USA Lacrosse (usalacrosse.com). The Rules Committee meets once a year to consider and discuss proposed changes to the rules. Any changes or additions to the youth rules put forth by the Rules Committee must be presented to the USA Lacrosse Boards of Directors for final approval.

# APPENDIX E BLOOD POLICY

#### FROM THE NFHS GENERAL GUIDELINES FOR SPORTS HYGIENE, SKIN INFECTIONS AND COMMUNICABLE DISEASES

This policy should be followed by all teams not already following guidelines developed by their school district, county, state, etc. on how to deal with blood situations.

#### **BLOOD-BORNE INFECTIOUS DISEASES**

Strategies for reducing the potential exposure to these agents include following Universal Precautions such as:

- An athlete who is bleeding, has an open wound, has any amount of blood on his/her uniform, or has blood on his/ her person, shall be directed to leave the activity (game or practice) until the bleeding is stopped, the wound is covered, the uniform and/or body is appropriately cleaned, and/or the uniform is changed before returning to activity.
- » Clean all contaminated surfaces and equipment with disinfectant before returning to competition. Be sure to use gloves when cleaning.

### APPENDIX F LIGHTNING POLICY

The purpose of these guidelines is to provide a default policy to those responsible for making decisions concerning the suspension and restarting of contests based on the presence of lightning. The preferred sources from which to request such a policy for your facility would include your state high school association and the nearest office of the National Weather Service.

#### **PROACTIVE PLANNING**

- » Assign staff to monitor local weather conditions before and during events.
- » Develop an evacuation plan, including identification of appropriate nearby shelters.
- » Develop criteria for suspension and resumption of play:
- When thunder is heard, or a cloud-to-ground lightning bolt is seen, the thunderstorm is close enough to strike your location with lightning. Suspend play and take shelter immediately.
- Thirty-minute rule. Once play has been suspended, wait at least 30 minutes after the last thunder is heard or flash of lightning is witnessed prior to resuming play.
- Any subsequent thunder or lightning after the beginning of the 30 minute count, reset the clock and another 30 minute count should begin.
- » Hold periodic reviews for appropriate personnel.

For more detailed information, refer to the "Position Statement: Lightning Policy" on the USA Lacrosse web site at usalacrosse.com/safety/riskmanagement-emergency-plans/position-statement-on-lightning-policy

# APPENDIX G

#### **CONCUSSION RECOGNITION TOOL 5**

To help identify concussion in children, adolescents, and adults

#### **RECOGNIZE & REMOVE**

Head impacts can be associated with serious and potentially fatal brain injuries. The Concussion Recognition Tool 5 (CRT5) is to be used for the identification of suspected concussion. It is not designed to diagnose concussion.

Remember these key elements while approaching the potentially headinjured player on the field:

- In all cases, the basic principles of first aid (danger, response, airway, breathing, circulation) should be followed.
- » Assessment for a spinal cord injury is critical.
- » Do not attempt to move the player (other than required for airway support) unless trained to so do.
- » Do not remove a helmet or any other equipment unless trained to do so safely.

#### **STEP 1: RED FLAGS - CALL AN AMBULANCE**

If there is concern after an injury, including whether if ANY of the following signs are observed or complaints are reported, then the player should be assessed for neck injury and safely and immediately removed from play/game/activity if no neck injury is suspected. If no licensed healthcare professional is available, call an ambulance for urgent medical assessment if any of the following signs or symptoms are present:

- » Neck pain or tenderness
- » Double vision
- » Weakness or tingling/burning in arms or legs
- » Severe or increasing headache

- » Seizure or convulsion
- » Loss of consciousness
- Deteriorating conscious state (May want to put in layman's terms for non-healthcare providers: something like "Decreasing ability to stay awake, disoriented")
- » Vomiting
- » Increasingly restless, agitated, or combative
- » One pupil larger than the other (listed on CDC Danger Signs)
- » If there are no Red Flags, identification of possible concussion should proceed to the following steps.

#### STEP 2: OBSERVABLE SIGNS

#### Visual clues that suggest possible concussion include:

- » Lying motionless on the playing surface
- » / Slow to get up after a direct or indirect hit to the head
- Disorientation or confusion, or an inability to respond appropriately to questions
- » / Blank or vacant look
- Balance, gait difficulties, motor incoordination, stumbling, slow
   labored movements
- » Facial injury after head trauma

#### **STEP 3: SYMPTOMS**

- » Headache
- » "Pressure in head"
- » Balance problems
- » Nausea or vomiting
- » Drowsiness
- » Dizziness
- » Blurred vision
- Sensitivity to light
- » Sensitivity to noise
- » Fatigue or low energy

- » "Don't feel right"
- » More emotional
- » More Irritable
- » Sadness
- » Nervous or anxious
- » Neck Pain
- » Difficulty concentrating
- » Difficulty remembering
- » Feeling slowed down
- » Feeling like "in a fog"

#### **STEP 4: MEMORY ASSESSMENT**

(in athletes older than 12 years of age)

Failure to answer any of these questions (modified appropriately for lacrosse) correctly may suggest a concussion:

- » "What venue are we at today?"
- » "Which half is it now?"
- » "Who scored last in this game?"
- » "What team did you play last week/game?"
- » "Did your team win the last game?"

Athletes with suspected concussion should:

- » Not be left alone initially (at least for the first 1-2 hours)
- » Not drink alcohol
- » Not use recreational/prescription drugs
- » Not be sent home by themselves. They need to be with a responsible adult
- » Not drive a motor vehicle until cleared to do so by a healthcare professional

Any athlete with a suspected concussion should be immediately removed from practice or play and should not return to activity until assessed medically, even if the symptoms resolve.

#### ©CONCUSSION IN SPORTS GROUP 2017

# APPENDIX H USA LACROSSE CODE OF CONDUCT

#### OVERVIEW

Lacrosse is the oldest American sport. Native Americans played lacrosse centuries ago and, through the sport, they celebrated and emphasized their spiritual and cultural values.

In an effort to promote appropriate values in the modern sport, USA Lacrosse has partnered with the Positive Coaching Alliance to establish and promote positive coaching and good sportsmanship at all levels of lacrosse. The following Code of Conduct is included as part of the US Lacrosse membership application to encourage and foster appropriate values in players, coaches, officials, parents and spectators, as well as those who are involved in any way with US Lacrosse.

#### **CODE OF CONDUCT**

US Lacrosse believes that it should be a priority of every player, coach, team, program and league to "Honor the Game". Players, coaches, officials, parents and spectators shall conduct themselves in a manner that "Honors the Game" and demonstrates respect for other players, coaches, officials, parents and spectators. In becoming a member of the lacrosse community an individual assumes certain obligations and responsibilities to the sport of lacrosse and its participants. Essential principles of this Code of Conduct are honesty and integrity. Those who conduct themselves in a manner that reflects this Code of Conduct will bring credit to the sport of lacrosse, their organization, their team and themselves. Adhering to this Code of Conduct will enable lacrosse to earn and maintain a positive image, which will contribute to the sport's development and help to assure a consistently positive experience for participants. The Code of Conduct's components are as follows:

- » Sportsmanship and fair play are essential to the sport and shall be taught and developed both at home and on the field during practices and games.
- » The value of good sportsmanship, fair play and the player development shall always be placed above winning.
- » The safety and welfare of players are of primary importance.

- Coaches must always be aware of the tremendous influence they have on their players, and shall strive to be positive role models in dealing with young people they serve.
- Coaches shall always demonstrate positive behaviors and reinforce them to players, coaches, officials, parents and spectators. Players should be specifically encouraged and positively reinforced by coaches to demonstrate respect for teammates, opponents, officials, parents and spectators.
- Players shall always demonstrate positive behavior and respect toward teammates, opponents, coaches, officials, parents and spectators.
- » Coaches, players, parents and spectators are expected to demonstrate the utmost respect for officials and reinforce that respect among other participants.
- Series or misunderstandings between coaches, officials or any other parties involved with the sport should be communicated through established channels, policies and procedures, but never on the field in public view.
- » Officials shall conduct themselves as professionals and in a manner that demonstrates courtesy and fairness to all parties while exercising their authority on the field.
- » Adults involved with the sport will not permit anyone to openly or maliciously criticize badger, harass or threaten an official.
- Coaches, officials and players have a responsibility to know and follow the letter and spirit of the appropriate rules of play. Attempts to manipulate rules in an effort to take unfair advantage of an opponent, or to teach deliberate unsportsmanlike conduct, is considered unacceptable conduct.
- Eligibility requirements, which have been established at all levels of the sport to maximize participation, encourage fair play and promote safety, shall be followed

# APPENDIX I ANTI-HARASSMENT AND DISCRIMINATION POLICY AND CORRECTIVE ACTION PLAN

#### **TEMPLATE FOR LEAGUES AND LACROSSE ORGANIZATIONS**

USA Lacrosse prohibits and will not tolerate acts of harassment, discrimination, and bullying. Harassment, discrimination or bullying means any gestures, any written, verbal or physical act, or any electronic communication, whether a single incident or a series of incidents that:

Are reasonably perceived as being motivated by either any actual or perceived characteristic, such as race, ethnicity, color, religion, ancestry, national origin, gender, sexual orientation, gender identity and expression, or a mental, physical or sensory disability.

Takes place in relation to any program function or team; and that a reasonable person should know, under the circumstances, will have the effect of physically or emotionally harming a player or damaging the player's property, or placing a player in reasonable fear of physical or emotional harm to his/her person or damage to his/her property.

Has the effect of insulting or demeaning any player or group of players or creates a hostile environment for the player by interfering with a player's participation or by severely or pervasively causing physical or emotional harm to the player. (N.J.S.L 18A:37-14)

This Anti-Harassment and Discrimination Policy is embedded into each participant's Code of Conduct and must be signed by all participants prior to the start of each season. The USA Lacrosse commitment to

anti-harassment is also shared publicly on our program website. We ask that all families review this policy against harassment, intimidation and bullying with their children. Together we can ensure that all children and families have a better understanding of the issue and can help make playing experiences enjoyable for all. The Corrective Action Plan is a multi-step system designed to forgive a mistake but also protect student-athletes, provide education and firmly address chronic misbehavior. Any participant, parent, or volunteer may file a grievance when necessary. All grievances should be written and directed through the following sequence of authorities:

#### CORRECTIVE ACTION PLAN FOR LEAGUE PARTICIPANTS

If a coach, parent or official is notified of participant misconduct, they should report the allegation in writing within 24 hours of the incident to the league's board of directors or leadership. Complaints may also be made in person during a game or event but should also be documented in writing after the initial complaint has been made. If a coach or official does not report an infraction to the board or league leadership within 24 hours of receiving a complaint, they are subject to disciplinary action which may include suspension or expulsion.

- The board or league leadership will gather all pertinent information in a fair, respectful and confidential manner regarding the alleged harassment, discrimination or bullying and review with both the accuser and the accused within five days of notification. If the accused party is from another program or league, the board or league leadership will contact the accused participant's program to share the accusations and request resolution for both parties.
- After an investigation is conducted, the board or league leadership will evaluate all findings and bring a final resolution to all board members for a vote. Participants who are found guilty of violating the anti-harassment and discrimination policy will be subject to disciplinary action. All participants that are found guilty of major infractions (violence, racist, homophobic or sexist slurs, etc.) will be expulsed immediately at the first infraction with no consideration for review.
- If no resolution is found, an additional ethics complaint may be filed with the USA Lacrosse Ethics Advisory Subcommittee online at usalacrosse.com/ethics-advisory-subcommittee. The USA Lacrosse EAS seeks to develop resources and standards for the national lacrosse community, as well as investigate and manage ethical issues that arise within the organization. NOTE: All prior steps must

be taken before submitting an ethics complaint with USA Lacrosse. Complaints that do not adhere to this process will not be considered.

#### For minor or repeat violations of the Anti-Harassment and Discrimination Policy or expectations, these steps will be followed:

#### STEP 1 – VERBAL WARNING.

Coach and/or board members will discuss undesirable conduct with player and parents and stress that this behavior will not be tolerated.

#### **STEP 2 – GAME SUSPENSION.**

The board or league leadership will suspend the offending player for a predetermined number of games depending on the severity of the incident. The player and supervising parent/adult must attend a meeting with the coach and at least one board member to discuss appropriate behavior and next steps before the player can resume playing. The player will be warned that the next offense will result in his/her expulsion from the program\*.

Participants 14 years and older will be required to complete USA Lacrosse's Cultural Competency training prior to return.

#### STEP 3 - EXPULSION.

The participant on the 3rd offense will be expelled from the league or program and no refund will be given. The board or league leadership will also document this disciplinary action in writing and forward the incident to the team coach or administrator within 24 hours of decision.

\*These guidelines are not absolute in dealing with behavioral problems. Severe situations could merit harsher sanctions against participants and could result in immediate game suspension or expulsion. All participants that are found guilty of major infractions (violence, racist, homophobic or sexist slurs etc.) will be expulsed immediately at the first infraction with no consideration for review.

#### **CORRECTIVE ACTION POLICY FOR PARENTS AND ADULTS**

Family involvement is vital to the development of young athletes. Whether sitting in the stands, or helping as a volunteer, we want families to set a positive example. Parents and adults who do not follow the AntiHarassment and Discrimination Policy will be subject to a Corrective Action Plan. Any parent or adult may file a grievance when necessary.

All grievances should be written and directed through the following sequence of authorities:

- If a parent, coach, staff member, volunteer, official or fan is the victim of harassment, discrimination or bullying, the victim must report the allegation in writing within 24 hours to the board of directors or league leadership. Complaints may also be made in person during a game or event but should be documented in writing after the initial complaint has been made. If a coach or official does not report an infraction to the board or league leadership within 24 hours of receiving a complaint, they are subject to disciplinary action which may include suspension or expulsion.
- If a coach or official is notified of misconduct, they are obligated to report the allegation in writing within 24 hours to the board of directors or league leadership.
- The board or league leadership will gather all pertinent information in a fair, respectful and confidential manner regarding the alleged harassment, discrimination or bullying and review with both the accuser and the accused within five days of notification.
- After an investigation is conducted, the board or league leadership will evaluate all findings and bring a final resolution to all administrators for a vote. All who are found guilty of violating the Anti-Harassment and Discrimination Policy will be subject to disciplinary action. All parties found guilty of major infractions (violence, racist, homophobic or sexist slurs etc.) will be expulsed immediately at the first infraction with no consideration for review.

#### For any violations of the Anti-Harassment and Discrimination Policy, the following steps will be taken:

#### **STEP 1 - VERBAL WARNING AND GAME SUSPENSION.**

A board or league administrator will discuss undesirable conduct with the accused and stress that this behavior will not be tolerated. A board member or league administrator will meet with the team coach and/or program administrator and the accused to discuss proper behavior. The board or league leadership may also choose to suspend the accused for

48

a certain number of games depending on the severity of the incident.

Furthermore, there will be a formal letter of reprimand given to the accused stating that the next offense will result in banishment from all program or league events\*

The accused will also be required to complete USA Lacrosse's online Cultural Competency training prior to returning.

#### **STEP 2- SEASON EXPULSION.**

The accused will be banned from attending all contests after a 2nd offense. The accused will then have to make a formal request to be reinstated into the league or program prior to the start of the following season.

\*Severe situations could merit harsher sanctions and could result in immediate game suspension or expulsion. All parties found guilty of major infractions (violence, racist, homophobic or sexist slurs, etc.) will be expulsed immediately at the first infraction with no consideration for review. If warranted, a police report may be required or strongly recommended.

LACROSSE	
Q	
	-
_	
C	
×	
R	Ξ

# **30YS' YOUTH GAME** Reference Card (2023)

LACROSSE	
Q	ы.
	Ξ.
_	N
9	
REFERE	BOYS'
2	-
-	<b>S</b>
E .	
CAR	HIN
	-
(2023)	GAME

	1		
FIELD SIZE	797 - cross-neid 10v010 - full field	CRUSSE LENGTHS	(
PLAYERS (7v7 or 10v10)	7v7:1 Gk, 2D, 2A, 2M 10v10: NFHS	GOAL SIZE	6' x 6'
FIELD PLAYER EQUIPMENT	See 14U	GOALKEEPER EQUIPMENT	SEE 14U
LENGTH	4x10' stop-time, 5' half	OVERTIME	4' sudden victory, switch
TIMEOUTS	2 per H, 1 OT (each team)	COUNTS	GK 4 + 20s Def. + 10s Off.
FACEOFFS (7v7)	1 FO, 1 GK, 2 behind each GLE, 7v7 adds 1 Wing (foot on either sideline)	SUBSTITUTION	Full team sub after goals or every 1-3 mins during dead-ball
SCRUM	Extended w/3 or more players, use A/P	FOULING OUT	Personals = 3x or 5-mins
ADVANCING	20s Def. + 10s Off. + over/back if after clean	STALLING	10 v 10 only see 14U Rules
OFFSIDES (7v7)	>4 players in off. half >5 players in def. half (incl. penalty box)	3-YARD RULE	ALL LEGAL holds, pushes & checks must be on a player w/ possession or within 3 yds of a loose ball
ALLOWABLE BODY CONTACT [4.15]	A. Legal Holds B. Legal Pushes C. Boxing Out D. Riding E. Incidental	CHECKING WITH CROSSE (4.16)	Lift/poke bottom hand or head of stick below chest area, OR downward check initiated below BOTH players' shoulders, no one-handed
ILLEGAL BODY CHECKS	Defenseless 2-3 NR, possible ejection	CHECKS TO HEAD/NECK	2-3 NR, possible ejection
INTENTIONAL TARGETING	Ejection +3 min NR for head/neck/de- fenseless	EJECTION PENALTY	3 min NR (player) + leave 1 min NR (coach) + leave




FIELD SIZE	Full field	<b>CROSSE LENGTHS</b>	(FP) 40"- 42"
			(GK) 52"- 72" (4 max) (I_P) 40"- 72"
PLAYERS (10v10)	Same as NFHS	GOAL SIZE	6' x 6'
FIELD PLAYER EQUIPMENT	NOCSAE heimet, mouth guard, shoulder pads, arm pads, gloves, shoes/cleats, protective cup	GOALKEEPER EQUIPMENT	NOCSAE helmet, mouth guard, throat protector, chest protector designed for lacrosse, gloves, shoes/cleats, protective cup
LENGTH	4x10' Running , 5' Half	OVERTIME	4' sudden victory, switch
TIMEOUTS	2 per H, OT (each team)	COUNTS	GK 4 + 20s Def. + 10s Off.
FACEOFFS	Same as NFHS	SUBSTITUTION	Same as NFHS
SCRUM	N/A	FOULING OUT	Personals = 3X or 5-mins
ADVANCING	20s Def. + 10s Off. + over/back if after clear	STALLING	Final 2m: Get it in, Keep it in = team ahead 1-4 goals
OFFSIDES (10v10)	>6 players in off. half >7 players in def. half (incl. penalty box)	3-YARD RULE	ALL LEGAL holds, pushes & checks must be on a player w possession or within 3 yds of a loose ball
ALLOWABLE BODY CONTACT [4.15]	2 hands on stick below neck and above waist (See 3-yard rule)	Checking with Crosse (4.16)	2 hands on stick (See 3-yard rule)
ILLEGAL BODY CHECKS	Defenseless 2-3 NR, possible ejection	CHECKS TO HEAD/ NECK	2-3 NR, possible ejection
INTENTIONAL TARGETING	Ejection +3 min NR for head/neck/de- fenseless	EJECTION PENALTY	3 min NR (player) + leave 1 min NR (coach) + leave



# BU BOYS' YOUTH GAME QUICK REFERENCE CARD (2023)

	5 5 5 7		
FIELD SIZE	L: 60-70 yds	<b>CROSSE LENGTHS</b>	(FP) 37" - 42"
	W: 35-45 yds		(GK) 37" - 54"
	(Cross-Field)		(LP) (None)
PLAYERS [4v4]	1 GK, 3 field	GOAL SIZE	3' x 3' (preferred) 6' x 6' (allowable)
FIELD PLAYER EQUIPMENT	See 14U	GOALKEEPER EQUIPMENT	SEE 14U
LENGTH	2x12' Running, 4' Half	OVERTIME	None
TIMEOUTS	None. Officials only	COUNTS	4-sec GK only; no advance
FACEOFFS	No FO; Coin flip win- ner center-X. Others on own def. half >5 yds from each other. Other team ball start 2nd half.	SUBSTITUTION	Full team sub after goals or every 1-3 mins during dead- balt, no "on-the-fly"
SCRUM	Extended w/3 or more players, use A/P	FOULING OUT	Personals = 3x or 5-mins
ADVANCING	Not used	STALLING	Not used
OFFSIDES	None	3-YARD RULE	ALL LEGAL holds, pushes & checks must be on a player w/ possession or within 3 yds of a loose ball
ALLOWABLE BODY CONTACT [4.15]	A. Legal Holds B. Legal Pushes C. Boxing Out D. Riding E. Incidental	CHECKING WITH CROSSE [4.16]	Lift/poke bottom hand or head of stick below chest area, OR downward check initiated below BOTH players' shoulders, no one-handed
ILLEGAL BODY CHECKS	Defenseless 2-3 NR, possible ejection	CHECKS TO HEAD/NECK	2-3 NR, possible ejection
INTENTIONAL TARGETING	Ejection +3 min NR for head/neck/de- fenseless	EJECTION PENALTY	3 min NR (player) + leave 1 min NR (coach) + leave
			/





#### USALACROSSE.COM